

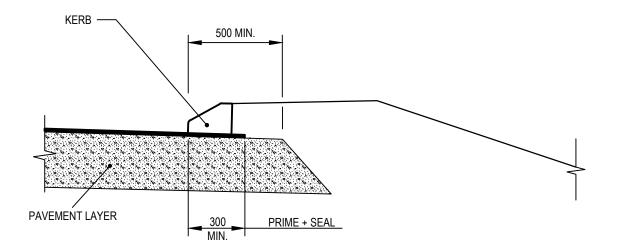
NOTES

KERB TYPE SM KERB TYPE SM KERB TYPE SM **ASPHALT** KERB TYPE BX KERB TYPE M


NO KERBING TO TYPE SM TRANSITION

KERB TYPE M TO KERB TYPE SM TRANSITION

KERB TYPE BX TO KERB TYPE SM TRANSITION

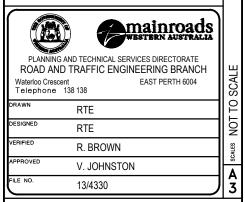


KERBING DETAIL



NOTES

- 1. CONCRETE CLASS SHALL BE N32 IN ACCORDANCE WITH
- 2. KERB TRANSITION SHALL BE TROWELLED SMOOTH TO MATCH SURFACE ON ADJACENT KERBING.



STANDARD DRAWING KERBING TREATMENTS

9331-0377-6